



POOL UNLOADING AND PLACING

1. CRANE WITH SUFFICIENT LOAD CAPACITY AND LENGHT OF THE ARM HAS TO BE ORGANIZED FOR UNLOAING AND PLACING THE POOL (IT IS RECOMMENDED TO MAKE SITE SURVEY BEFORE THE UNLOADING)

2. IT IS NECCESSARY TO ENSURE ENOUGH SPACE FOR THE TRAILER WITH POOL AND FOR THE CRANE (THE UNLOADING USUALY TAKES FROM 20- 60 MINUTES DEPENDING ON THE SIZE OF THE POOL)

3. CRANE DRIVER SHOULD HAVE LIFTING SLINGS WITH SUFFICIENT LOAD - 4 PIECES. LENGHT MIN 4 METERS.










EXAMPLE OF OUR DELIVERY

POOL HOLDERS FOR LIFTING SLINGS





Our pools are equipped with special supporting ribs that serve to stacking - ribs other than those designated cannot be used for stacking. These ribs are always equipped with a so-called lifting tube with safety latches

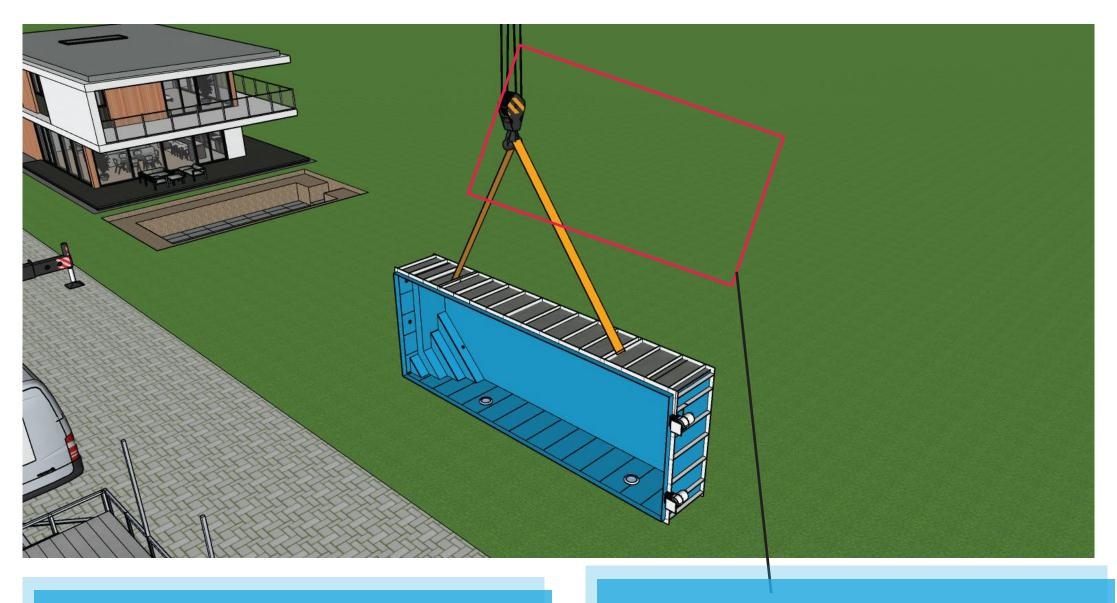
POOL UNLOADING



Well placed lifting sling. Please check the lashes and washers befor lifting.

MANUAL

POOL UNLOADING AND PLACING

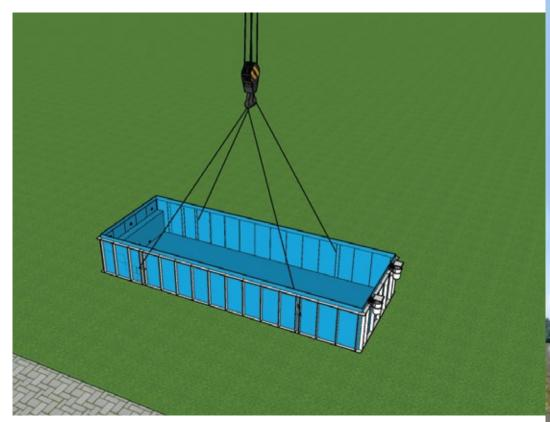


Slowly and carefully lift the pool from the trailer - now it is necessary to move the pool to the flat place place where it will be placed on the bottom and tied to 4 ties.

The place for tying the pool must be flat and free of sharp edged objects - stones, etc. Alternatively you can use extruded polystyrene for lining.


MANUAL

POOL UNLOADING AND PLACING

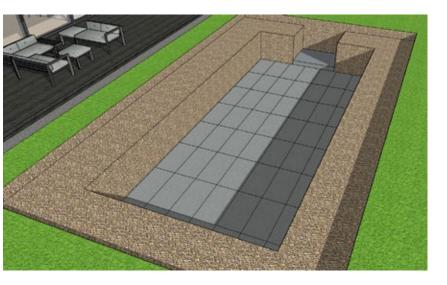




NEVER STAND UNDER THE LIFTED POOL OR CLOSE TO IT!



It is recommended to use another strap so you are able to compensate sudden movements of the pool casused by wind.



Place the XPS polystyrene on the concerete base. The polystyrene has to be under the entire urface o the pool bottom including ribs.

The pool is placed to the excavation by crane. The crane driver should have experience with pool placing. There are special ribs for tying the lifting slings. Never use the wooden frame, which is placed on the top, for unloading and lifting!



The pool must always be placed using a fully revised tools and lifting slings and stored according to regulations on handling heavy loads. Our company does not provide crane work. (*Unless stated otherwise.) The company providing the crane work is obliged to use properly revised and compliant facilities, lifting slings and engagements. For unloading and placing the pool there should be ready following equipment: lifting slings (each min 4 m long with load corresponding with the weight of the pool, 4 legs lifting metal chain sling with hooks.

